



#### **JASH AT-A-GLANCE**

1973 Incorporation of Company

# 

## Jash Engineering Ltd.







- An ISO-9001:2015 / ISO-14001:2015 / OHSAS ISO 45000:2018 certified company dedicated to offering varied products for use in Water and Wastewater Pumping Stations and Treatment Plants, Storm Water Pumping Stations, Water Transmission Lines, Power, Steel, Cement, Paper & Pulp, Petrochemicals, Chemical, Fertilizers and other process plants.
- Headquartered at Indore, India. Jash have five well integrated state-of-art manufacturing facilities, four in India and one in USA.
- Olobal presence with bases in India / USA / Austria / Hong Kong to serve our clients and help achieve the common goal of creating a sustainable environment for all time to come.













### STATE OF ART FACILITIES & TURNOVER CAPABILITY



**UNIT-1 CAST PRODUCTS PLANT**BUILT UP AREA: 125,000 Sq. ft.

**Turnover Capability: ₹75 Crore** 



**UNIT-3 SEZ PLANT**BUILT UP AREA: 50,000 Sq. ft.

**Turnover Capability: ₹ 100\* Crore** 

Total
Turnover Potential
from existing facility

₹ 500+ Cr



UNIT-2 FABRICATED PRODUCTS PLANT BUILT UP AREA: 155,000 Sq. ft.

**Turnover Capability: ₹ 175\* Crore** 



**UNIT-4 Rodney Hunt Plant**BUILT UP AREA: 50,000 Sq. ft.

**Turnover Capability: ₹ 100 Crore** 



Rodney Hunt Plant, Orange, MA USA BUILT UP AREA: 60,000 Sq. ft.

**Turnover Capability: USD 10 Million** 



\* Unit 2 & Unit 3 can reach this capability after further expansion in these facilities with additional investment of ~ Rs 20 crores in FY-2022 & 2023.









### **APPLICATION OF PRODUCTS**



Water intake systems



Storm water pumping stations



Water & waste water treatment plants



Irrigation systems



Power plants



Paper & pulp plants



Petrochemical plants



Steel plants

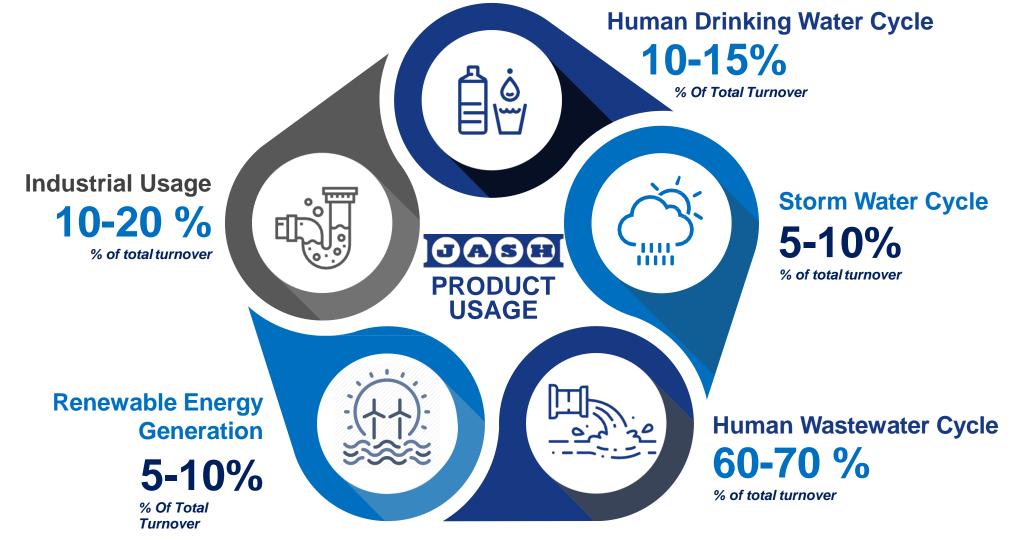








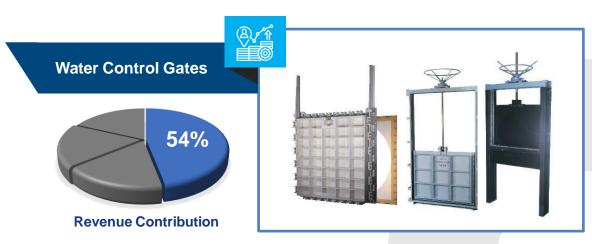
### **PRODUCT USAGE**







## **PRODUCT OFFERINGS WITH REVENUE CONTRIBUTION (FY21)**





**Screening Equipment** 



**Revenue Contribution** 





Hydropower & Pumping , Process Equipment and others



**Revenue Contribution** 







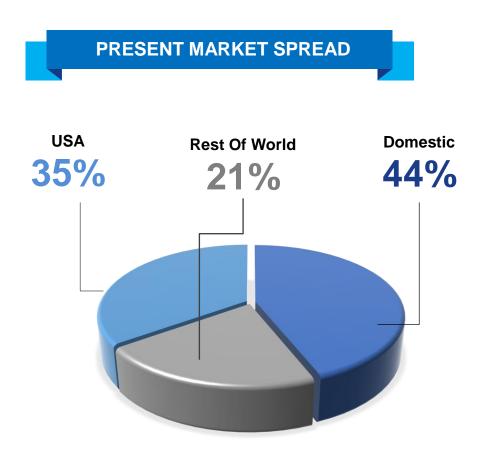
#### **MAKING THE WORLD OUR MARKET**

From predominant sales in single geography of India in early nineties, the company is today present in multiple (over 45 countries) regions with each region having significant contribution in turnover.

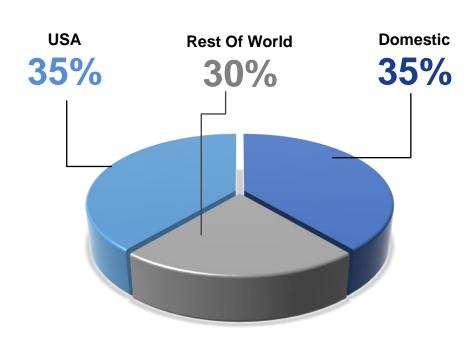




#### **REVENUE BREAKUP GEOGRAPHY WISE**







In 2017 the company decided to pursue an export led growth strategy and reduce dependence on Indian market by increasing exports from 20% to 65% by FY 23. In FY 21 exports was nearly 56% of total business and reaffirmed that the vision of improving the market spread was on course. Achieving the target of 65% exports by FY 23 will place the Company on a strong pedestal from a topline and profitability perspective.

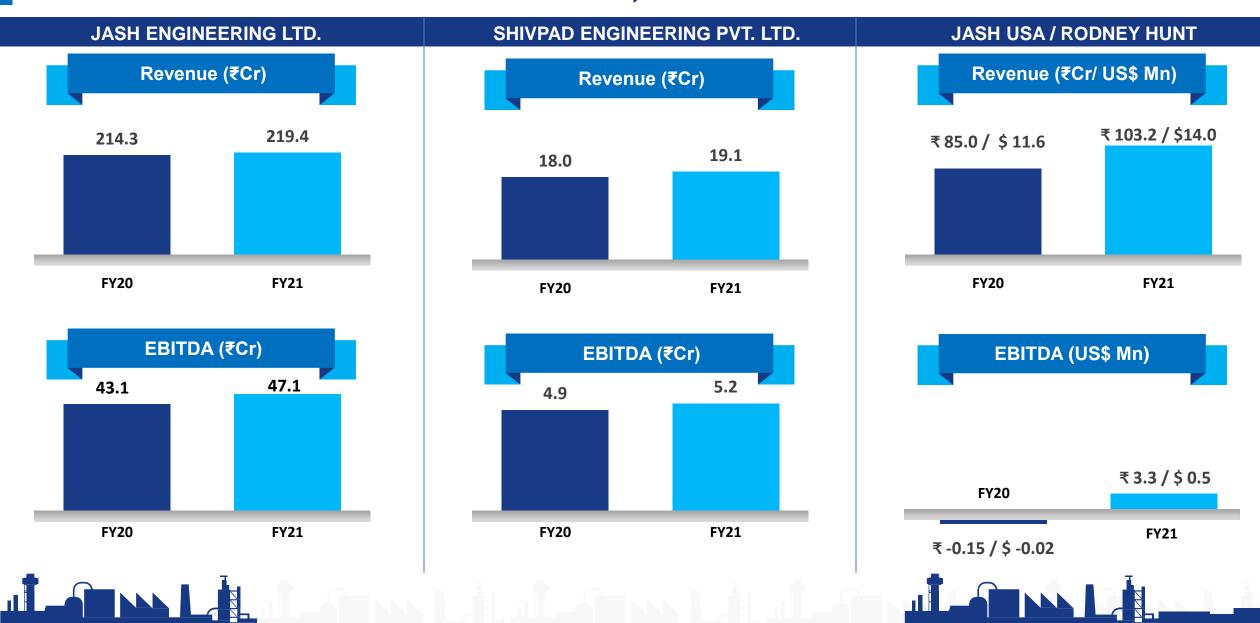








## STANDALONE PERFORMANCE – JASH, SHIVPAD & JASH USA

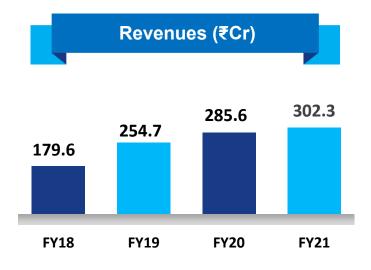


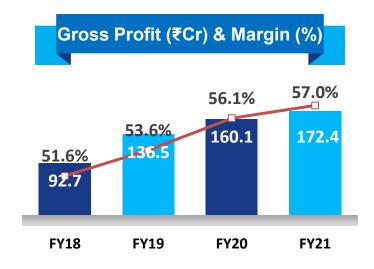


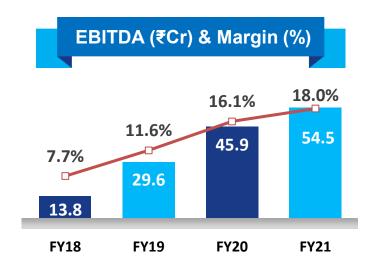


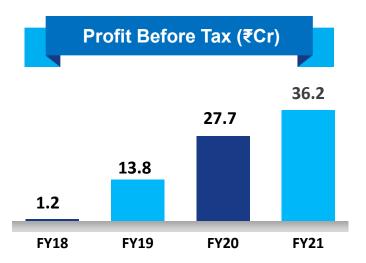


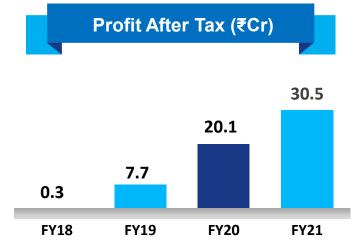
## **CONSOLIDATED FINANCIAL SNAPSHOT**

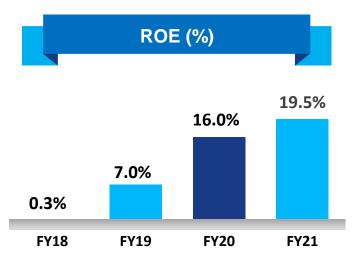












## **CONSOLIDATED BALANCE SHEET SNAPSHOT (₹ CR)**

#### Balance sheet as on 31/03/21

Capital Structure (₹cr)			
Cash	22.2		
Debt	67.0		
Net Debt	44.8		
Net Worth	156.3		

#### Ratio

Leverage				
Total Debt / Capital	43%			
Net Debt / Capital	29%			
Debt / EBITDA	1.2x			

#### **FY21 Capital Allocation**

#### **Capital Expenditure**



Capex of

₹ 9.5 cr

for the year (3.1% of revenue)







## CONSOLIDATED INCOME STATEMENT

Particulars (₹ Cr)	Q4FY21	Q3FY21	Q4FY20	FY21	FY20
Total Income	128.5	80.5	92.4	302.3	285.6
Total Expenses	102.8	68.1	79.7	266.1	257.9
EBITDA	30.3	17.2	16.9	54.5	45.9
EBITDA Margin (%)	23.6%	21.4%	18.3%	18.0%	16.1%
Finance Cost (Net)	2.4	2.7	2.5	9.8	10.3
Depreciation	2.2	2.1	1.8	8.5	7.8
PBT	25.7	12.4	12.7	36.2	27.7
Tax	1.9	2.3	2.6	5.6	7.6
PAT	23.7	10.1	10.1	30.5	20.1
PAT Margins (%)	18.4%	12.5%	10.9%	10.1	7.0%
EPS (₹)	20.0	8.55	8.51	25.78	16.98







## **CONSOLIDATED BALANCE SHEET**

Particulars (₹ Cr)	FY21	FY20
Equity & Liabilities		
Shareholder's Funds		
Share Capital	11.8	11.8
Other Equity	144.5	113.6
Total Shareholder's Fund	156.3	125.5
Non-Current Liabilities		
Long-Term Borrowings	24.3	16.9
Provisions	4.8	3.9
Deferred Tax Liabilities (Net)	0.8	2.2
Other Non-Current Liabilities	0.5	0.0
Total Non Current Liabilities	30.4	23.0
Current Liabilities		
Short-Term Borrowings	42.7	56.1
Trade Payables	45.4	40.2
Other Financial Liabilities	13.1	18.7
Other Current Liabilities	27.2	18.2
Provisions	1.2	0.1
Current Tax Liabilities (Net)	0.0	2.8
Total Current Liabilities	129.6	136.2
TOTAL - EQUITY AND LIABILITIES	316.4	284.7

Particulars (₹ Cr)	FY21	FY20
ASSETS		
Non-Current Assets		
Property, Plant & Equipment	68.2	72.2
Capital Work in Progress	10.2	5.5
Intangible Assets	8.4	8.4
Intangible Assets Under Development	1.5	0.6
Goodwill on Consolidation	21.0	20.4
Financial Assets	0.9	0.5
Non-Current Assets	1.2	0.4
Deferred Tax Assets (Net)	0.1	0.1
Other Non Current Assets	0.6	1.0
<b>Total Non Current Assets</b>	112.2	109.2
Current Assets		
Inventories	71.4	61.1
Investments	0.0	0.0
Trade Receivables	95.7	84.4
Cash and Cash Equivalents	3.9	3.1
Other Bank Balances	18.3	14.6
Loans	0.1	0.1
Other Financial Assets	2.8	2.7
Other Current Assets	4.2	1.7
Total Current Assets	196.4	167.6
Asset Classified as held for sale	7.7	7.9
TOTAL - ASSETS	316.4	284.7







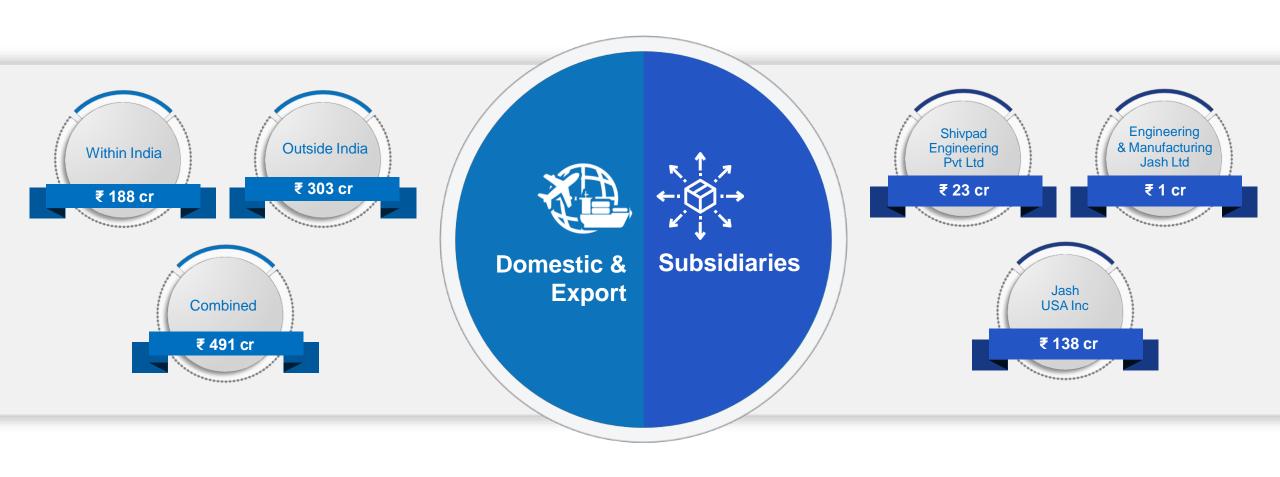






## BUSINESS OUTLOOK

### **HEALTHY ORDER BOOK AS ON 1st SEPTEMBER 2021**











## **CONSOLIDATED ORDER PIPELINE AS ON 1st SEPTEMBER 2021**



Orders already negotiated with clients by 1<sup>st</sup> September 2021 will generally be received within next 2 months. Our strike rate for offers under negotiation and expected to be decided in coming months is generally over 35%









## **CONSOLIDATED SALES OUTLOOK FOR FY 21-22**



Projections are subject to adverse conditions due to Covid-19 related developments









## **INFRASTRUCTURAL IMPROVEMENTS**

#### UNIT-1: CAST IRON PRODUCTS PLANT



Installation of Disc Filter at STP Of Unit 1



Giddings & Lewis - HMC Machine



Four Wheeler Parking Shed Near Store Shop



Four Wheeler Parking Shed Near Head Office









## **INFRASTRUCTURAL IMPROVEMENTS**

#### **UNIT-2: FABRICATED PRODUCTS PLANT**



Four Wheeler Parking Shed



SAW Welding on Diameter upto 5000 mm



New Concrete Road At Entrance



Roll Plates of 3000 mm Width & 30 mm Thickness.



**CNC Lathe Machine** 



CNC Plasma Cutting



## **INFRASTRUCTURAL IMPROVEMENTS**

#### **UNIT-3: SEZ EXPORTS PLANT**



New Machine Shop for CI products



Ingersoll - Plano Milling Machine



Giddings & Lewis - HMC Machine



Bickford Chipmaster - Radial Drill Machine



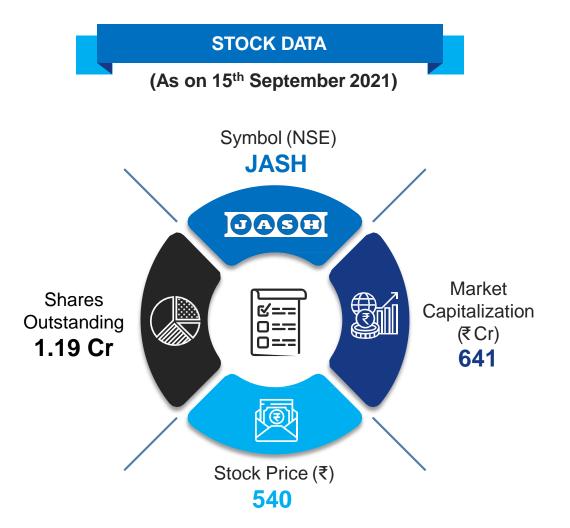
Schiess - Horizontal Boring Machine



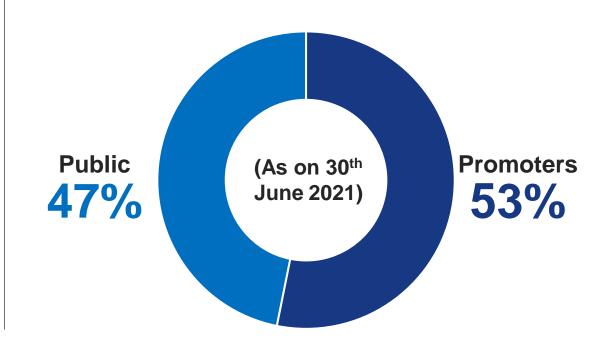
Cincinnati Milacron – HMC Machine



### **SHAREHOLDERS INFORMATION**



#### **SHAREHOLDING PATTERN**







## THANK YOU

#### JASHENGINEERING LTD

31, Sector-C, Industrial Area, Sanwer Road, Indore, INDIA.

Ph. No. +91-731-2720143,2720034 Email: info@jashindia.com Website: www.jashindia.com

#### RODNEY HUNT INC

158 Gov Dukakis Drive, Orange, MA 01364, **USA** Ph. No. (978) 633 4362,

Ph. No. (978) 633 4362, Email: orange@rodneyhunt.com Website: www.rodneyhunt.com

#### **JASHUSAINC**

4800 Sugar Grove Blvd, #602, Stafford, TX77477 USA

Ph. No. (281) 962 6369, Email: <u>sales@jashusa.com</u> Website: www.jashusa.com

#### MAHR MASCHINENBAU GMBH

Kupferschmiedgass 8, A-2201 Hagenbrunn, **AUSTRIA** 

Ph. No. +4322463521 Email: office@mahr.at

Website: www.mahrmaschinenbau.com

#### SHIVPAD ENGINEERS PVT LTD.

3/86-E, ATC Street, 2nd Main Road, Ambattur Industrial Estate, Ambattur, Chennai, 600 058, **INDIA** Ph. No. +91- 44-4860 6201/4860 6203 Email: sales@shivpad.com

Website: www.shivpad.com

#### E&M JASHLTD.

905, Silvercord Tower 2, 30 Canton Road, Tsimshatsui, Kowloon, HONG KONG

Ph. No. +852 2375 3180

Email: office@eand3m1jash.com
Website: www.eandmjash.com





